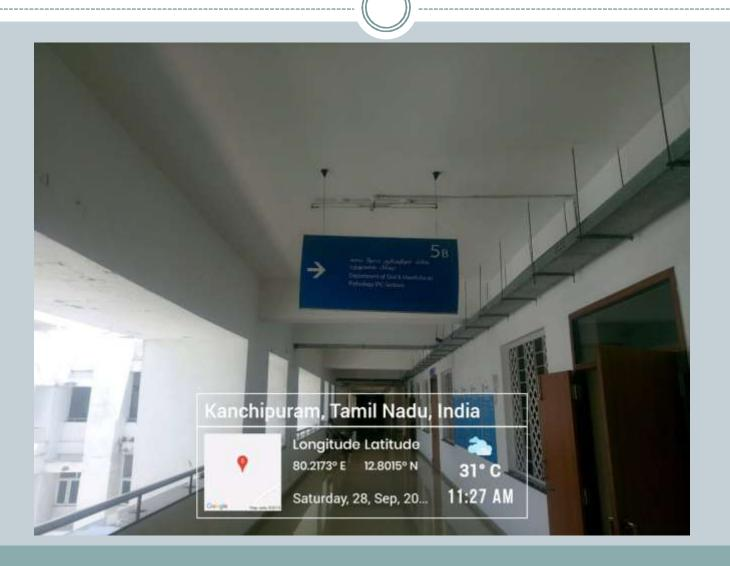


# **ORAL PATHOLOGY**







# **TEACHING & LEARNING**









# **TEACHING & LEARNING**





# RESEARCH MICROSCOPE WITH PHASE CONTRAST, DARK FIELD & POLARIZATION



# IMAGE ANALYZER WITH PHOTOMICROGRAPHY ATTACHMENTS



# FORENSIC LECTURES

Lectures are delivered in most interesting way with life case examples

Videos from forensic case files for understanding the application is shared with the students

87K views - 5 months ago







# PRACTICAL DEMONSTRATIONS





# PRACTICAL DEMONSTRATIONS



**Practical Carving lab** 



Microscopic slide viewing


# **EXAMINATION**



# **EXAMINATION**




# **CREATIVE CARVING**





# **ONLINE SPOTTERS AND SLIDE QUIZ**





# **INNOVATIVE TEACHING**

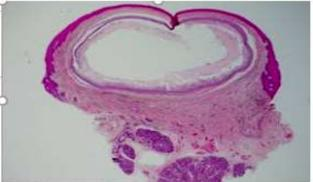
# Spotter - 2

×

Description (optional)

A 24 year old male patient presents with dome shaped translucent swelling in the lower lip for the past 2 months.






Diagnosis?

# **GROUP ACTIVITY**






# **INNOVATIVE TEACHING**



#### **LEARNING RESOURCES**









Formalin fixed wet models

Tooth development in wax









Orofacial Anatomy and Histology models in plaster

**Cyst model in wax** 

Osteology



# **DEPARTMENT LIBRARY**



# **AWARDS & ACHEIVEMENTS**















#### **AWARDS & ACHEIVEMENTS**



# INDIAN COUNCIL OF MEDICAL RESEARCH NEW DELHI

[STS - 2014]

This is to certify that Ms. Keerthana Sri student of BDS III of Chettinad Dental College & Research Institute, Kanchipuram has been awarded the Short Term Studentship (STS) for a period of two months during 2014 under the guidance of Dr. Sathish Muthukumar for the project entitled, Assessment of oral mucosal integrity status in patients with recurrent apthous stomatitis (Ref. No. 2014-00776) and the report was found to be satisfactory.

Dr. Vijay Kumar Bead, Dishion of Bair Medical Sciences Dr. Sommya Swaminathan
Sommya Beparentini Menthe Research &
Director Geologi, M. MR.





This is to certify that Ms. Roshin Romeshbabu student of BDS-1 of Chettinad Dental College and Research Institute, Kancheepuram has been awarded the Short Term Studentship (STS) for a period of two months during 2019 under the guidance of Dr. Harini Priya A H for the project entitled, "Evaluation of efficacy of fold scope- A paper microscope, as a chair side diagnostic tool in oral dysplastic lesions, compared with light microscope- A prospective study" (Ref. No. 2019-01399) and the Report was found to be satisfactory.

Zuitre

Dr. N.C Jain Scientist G & Head, HRD ICMR Balean Blogun

Prof. (Dr.) Balram Bhargava Secretary, Department of Health Research & Director General, ICMR



# HISTOPATHOLOGY LAB




# HISTOPATHOLOGY LAB




#### **HISTOPATHOLOGY LAB - SPECIAL STAINS**



# IMMUNOHISTOCHEMISTRY LABORATORY





# IMMUNOHISTOCHEMICAL MARKERS




# **HEMATOLOGY LABORATORY**






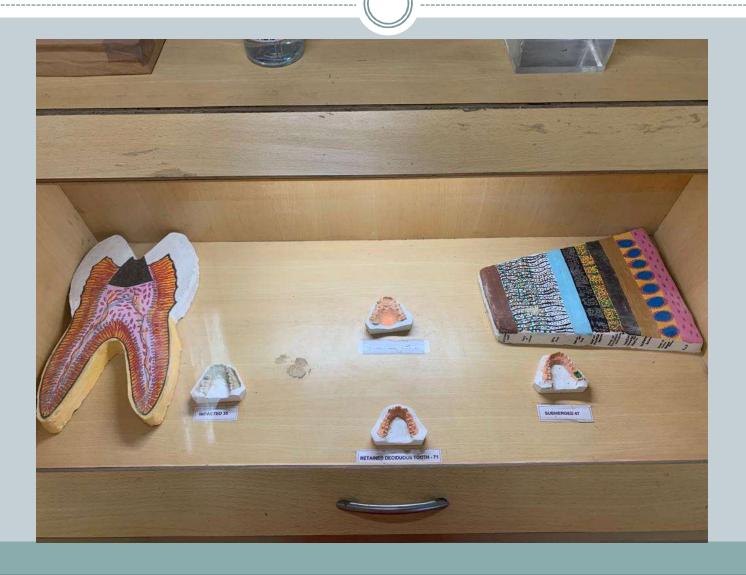
# HEMATOLOGY LAB – INTRAVENOUS BLOOD COLLECTION














# RESEARCH FACILITIES











# RESEARCH FACILITIES





# RESEARCH FACILITIES

#### **Animal house & Lab**







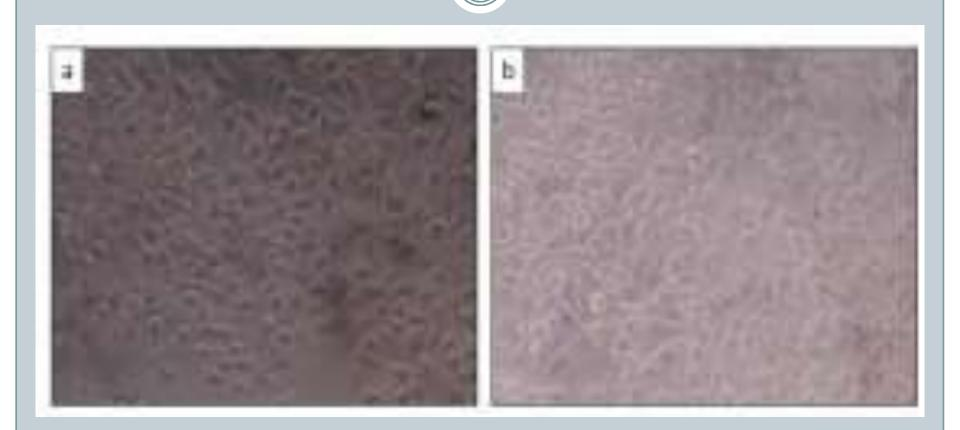




#### **Cryostat**

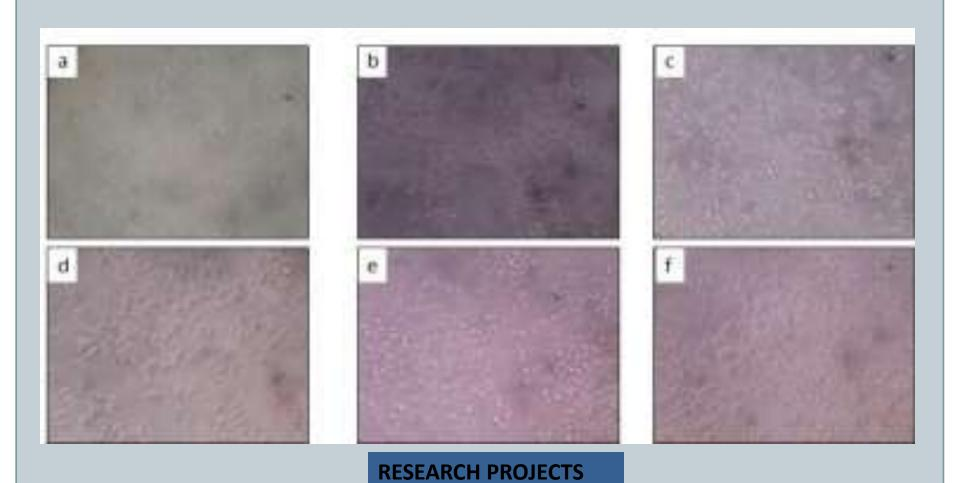


#### Cells in DMSO and KB control cells




**RESEARCH PROJECTS** 

#### Anticancer Effect of Plectranthus Amboinicus and Glycyrrhiza Glabra on Oral Cancer Cell Line

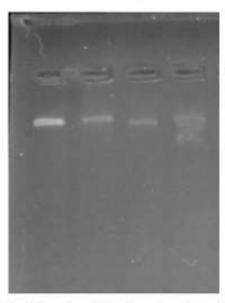


Inverted microscope image of effect of P. granatum pericarp extract on KB cells. Reduction in the number of viable cells evident with increased sample concentration.



#### Agarose gel electrophoresis image showing DNA fragmentation

1 2 3 4



Lane 1: Control KB cells (Untreated)

Lane 2: Cranberry

Lane 3: Pomegranet fruit Lane 4: Pomegranet peel

**RESEARCH PROJECTS**